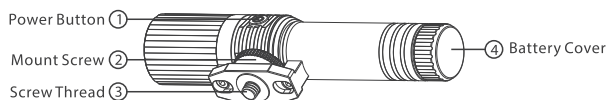


Accessory IR Owner's Manual

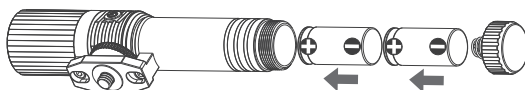
Model: IR-850NS

I) Product overview




II) Installing the batteries

- i. Remove the battery cover and insert two CR123A batteries.

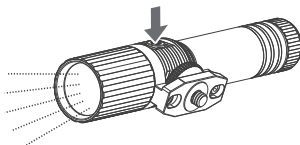


- ii. Tighten the battery cover.

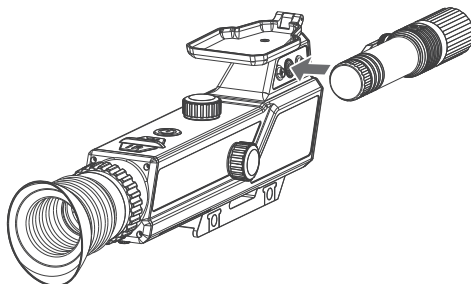


III) Using the device

- i. Press power button once to switch on the IR LED, press again to switch off.



- ii. Install the IR-850NS on the Accessory IR Mount on the NightShot®.



- iii. Tighten the mount screw.

