

# SIGHT MARK®











## Eclipse 2x24 Gen 1

### SPECIFICATIONS





|                          |                 |
|--------------------------|-----------------|
| Magnification (x)        | 2               |
| Objective (mm)           | 24              |
| Resolution (lines / mm)  | 36              |
| Angular field of view    | 25 (degrees)    |
| Viewing range* (m / yds) | 120/131         |
| Eyepiece adjustment      | + - 4 (dptr)    |
| Power supply             | 2               |
| Battery type/Voltage     | AAA / 3         |
| Battery                  | 2xAA            |
| Operating time           | 20hr (72IR off) |
| Operating temp. (°C/°F)  | 25~+40/-13~+104 |
| Dimensions               | 5.5x2.2x3.2     |
| Weight                   | 9.8 oz          |

The **Sightmark Eclipse2x24** is a lightweight, compact and ergonomically night vision monocular, perfect for anyone new to the world of night vision.

### FEATURES

-  Built-in IR illuminator
-  IR On / Off button
-  Internal diopter adjustment
-  Durable rubber body
-  Tripod adapter
-  Compact
-  Lightweight
-  Operates using (2) AAA batteries

### INCLUDED

-  Carrying case
-  Lens covers
-  Cleaning cloth
-  Limited Lifetime Warranty